


# S.K.PATELKINDERGARTEN ENGLISHMEDIUMSCHOOL,GANDHINAGARName:RollNo.:NURSERYWorksheet: JANUARY 2024Subject: EnglishDate:.....


Find the letter M and colour it.






# S.K.PATELKINDERGARTENENGLISHMEDIUMSCHOOL,GANDHINAGARName:Roll No. :NURSERYWorksheet: JANUARY 2024Subject: EnglishDate:.....

### **\*** Tick the picture start with letter **P**.





## **\*** Trace the number 10 and colour the Sun.




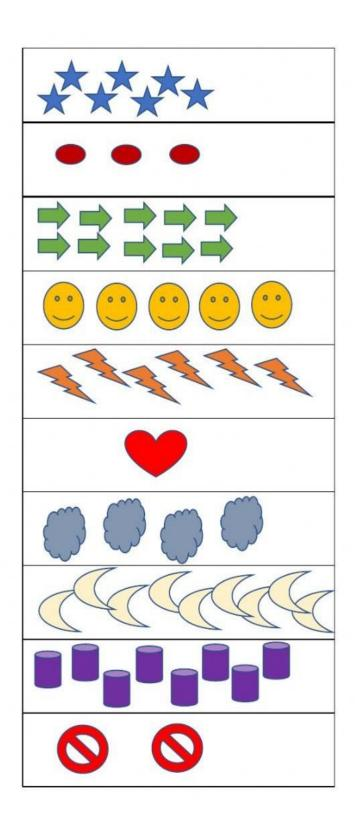


# S.K.PATEL KINDERGARTEN ENGLISH MEDIUMSCHOOL, GANDHINAGAR Name:\_\_\_\_\_\_ Roll No. :\_\_\_\_\_\_

NURSERY Subject: Maths Worksheet: JANUARY 2024 Date:....

### ✤ Match.







# S.K.PATELKINDERGARTENENGLISHMEDIUMSCHOOL,GANDHINAGARName:Roll No. :NURSERYWorksheet: JANUARY 2024Subject: EVSDate:.....

### ✤ Colour the bird.





#### S.K.PATELKINDERGARTENENGLISHMEDIUMSCHOOL,GANDHINAGAR Name: Roll No. :


Name:	Roll No. <b>:</b>
NURSERY	Worksheet: JANUARY 2024
Subject :EVS	Date:



# Match.










# S.K.PATELKINDERGARTENENGLISHMEDIUMSCHOOL,GANDHINAGARName:Roll No. :NURSERYSubject: DrawingWorksheet: JANUARY 2024Date:.....


### **\*** Colour the picture.





# S.K.PATELKINDERGARTENENGLISHMEDIUMSCHOOL,GANDHINAGARName:Roll No. :NURSERYWorksheet: JANUARY 2024Subject: DrawingDate:.....

### **Colour the Kite.**





# S.K.PATELKINDERGARTENENGLISHMEDIUMSCHOOL,GANDHINAGARName:Roll No. :NURSERYWorksheet :JANUARY 2024Subject : CraftDate:.....

## **\*** Cut the using craft paper and paste it.





S.K.PATELKINDERGARTENENGLISHMEDIUMSCHOOL,GANDHINAGARName:Roll No. :NURSERYWorksheet: JANUARY 2024Subject: CraftDate:.....

### \* Colour the peacock and paste Feather.

